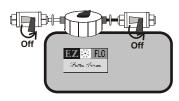
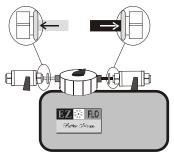


EZ * FLO Quick Refill Guide

Step 1. Turn off water.





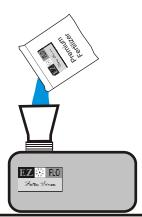
Step 2 - Disconnect tubing

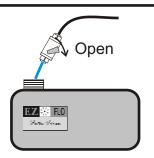
Step 3 - Unscrew cap

Press washer against the tube connection on the shut off valve and pull the valve from the tubing.

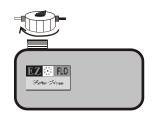


Step 4 - Fill tank with fertilizer

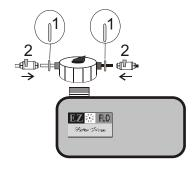




Step 5 - Fill tank with water until the tank overflows by opening the shut off valve.

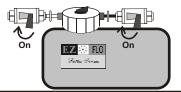


Step 6 - Screw cap onto tank



Step 7 - Connect tubing

- 1. Put washers on tubing
- 2. Push tubing into valves



Step 8 - Turn water on